DAVIS & LATCHAM ESTATE AGENTS

43 Market Place Warminster Wilts BA12 9AZ Tel: 01985 846985 Fax: 01985 847985 Principal: Melvin Davis FNAEA www.davislatcham.co.uk e-mail: homes@davislatcham.co.uk







An easily run Terraced Bungalow

Ideal for Retirement, 1st Purchase or Investment •

• Quiet location close to the Town Centre

Sitting Room, Double Glazed Conservatory

Kitchen • 2 Double Bedrooms & Bathroom

Private Sunny Rear Garden • Garage in Block Nearby

Electric Heating • Upvc Sealed Unit Double Glazing







3 Sambourne Chase, Warminster, Wiltshire, BA12 8JB £220,000









An easily run Terraced Bungalow nicely tucked away in a quiet location close to the Town Centre ideal for Retirement, 1st Purchase or Investment. Large Double Glazed Entrance Porch, Inner Hall, Bathroom & 2 Double Bedrooms, Pleasant Sitting Room, Double Glazed Conservatory & Kitchen, Garage in Block Nearby & Private Sunny Rear Garden, Electric Heating & Upvc Sealed Unit Double Glazing.

Accommodation

THE PROPERTY

forms part of a stepped terrace of 6 bungalows, which have brick elevations under a flat roof - the roof of number 3 was renewed in October 2020 and has a 25 year warranty. Although unusual in design the bungalow provides surprisingly spacious accommodation which benefits from electric heating together with Upvc sealed unit double glazing - some of which was replaced in 2013, whilst the large Conservatory was erected in 2020. The property also has the added bonus of a Garage - a rarity in this area of the town where parking is at a premium. This is an easily run property which would ideally suit someone seeking a town centre home for retirement, first purchase or buy-to-let investment hence the Agents strongly recommend an early accompanied internal inspection in order to avoid disappointment.

LOCATION

Sambourne Chase is quietly tucked away off Emwell Street in a very convenient residential setting just a short stroll from the bustling town centre with its excellent shopping facilities - 3 supermarkets including a nearby Morrisons store together with a host of independent shops. Other facilities include a theatre & library, hospital & clinics and the town is well served by local buses whilst rail users enjoy regular services to Salisbury and then direct to London Waterloo, and to Bath with a direct line onto South Wales. The other main centres in the area include Frome, Trowbridge, Westbury, Bath and Salisbury which are all within a comfortable driving distance whilst the A36, A350 and A303 trunk routes provide swift access throughout the West Country and further afield to London via the A303/M3. Bristol, Bournemouth and Southampton Airports are just over an hour by car.

ACCOMMODATION

Large Double Glazed Entrance Porch erected in September 2021 12'6" x 6'0" having worksurface

and plumbing for washing machine, space for tumble dryer and freezer and plenty of space for damp coats and wet wellies etc., with glazed inner door leading into:

Hall having built-in linen cupboard housing hot water cylinder with twin immersion

heaters.

Bedroom One 10' 5" x 9' 11" (3.17m x 3.02m) having night store heater and built-in wardrobe

cupboard.

Bedroom Two 10' 4" x 9' 10" (3.15m x 2.99m) having night store heater and built-in wardrobe

cupboard.

Bathroom having White suite comprising panelled bath with Mira shower controls, pedestal

hand basin, complementary tiling, low level W.C., heated towel radiator and Velux

roof window ensuring natural light and ventilation.

Pleasant Sitting Room 17' 1" x 10' 5" (5.20m x 3.17m) a light and airy room having 2 night store

heaters, T.V. aerial point and glazed double doors opening into the Conservatory.

Large Double Glazed Conservatory 12' 6" x 6' 0" (3.81m x 1.83m) having sliding patio door opening

onto Garden Terrace.

Sliding doors from the Sitting Room lead into:

Compact But Well Fitted Kitchen 10' 7" x 7' 1" (3.22m x 2.16m) having postformed worksurfaces, stainless steel 1½ bowl sink, drawer & cupboard space, overhead cupboards, inset

Induction Hob, built-in Electric Oven and space for a fridge.

OUTSIDE

Garage located in part of a block nearby 16'0" x 8'0" having up & over door, approached via

a shared driveway off Emwell Street.

The Gardens The bungalow is approached via a pathway which serves all six properties in

Sambourne Chase whilst a paved path leads to the Front Porch. The front Garden is mainly laid to paving interspersed with borders offering scope for the seasonal display of tubs and planters, whilst the private sheltered Rear Garden enjoys a sunny South-westerly aspect and includes a decking and a paved terrace together with borders well stocked with seasonal plants and all nicely enclosed by fencing

ensuring privacy.

Services We understand Mains Water, Drainage and Electricity are connected.


Tenure Freehold with vacant possession.

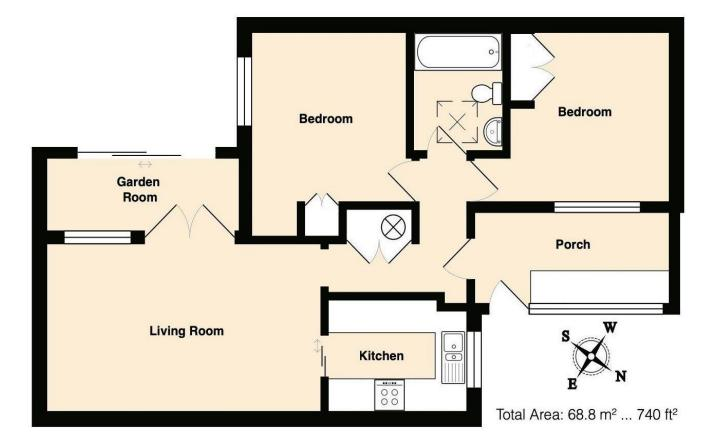
Rating Band "B"

EPC URL To Be Advised









Ref: DL0322

VIEWING

By prior appointment through

DAVIS & LATCHAM

43 Market Place Warminster

Wiltshire BA12 9AZ

Tel: Warminster 01985 846985 Website - www.davislatcham.co.uk Email - homes@davislatcham.co.uk

PLEASE NOTE

Davis & Latcham for themselves and for the Vendors or Lessors of this property whose agents they are give notice that these particulars whilst believed to be accurate are set out as a general outline for guidance and do not constitute any part of an offer or contract. Intending purchasers or tenants should not rely on them as a statement of representation of fact but should satisfy themselves by inspection or otherwise as to their accuracy. No person in the employment of Davis & Latcham has any authority to make or give any representation or warranty whatsoever in relation to this property, nor have we checked the working condition of services or appliances included within the property. If any points are particularly relevant to your interest in the property please ask for further information. Please contact us directly to obtain any information which may be available under the terms of the Energy Performance of Buildings (Certificate and Inspections) (England and Wales) Regulations 2007. The intellectual rights to these details are the property of Davis & Latcham and may not be copied or reproduced without prior permission.

MONEY LAUNDERING REGULATIONS 2003 intending purchasers will be asked to produce identification and proof of financial status when an offer is received. We would ask for your co-operation in order that there will be no delay in agreeing the sale.

Energy performance certificate (EPC) 3 Sambourne Chase WARMINSTER BA12 8JB Energy rating Certificate 2210-4019-2040-7109-5005 Property type Mid-terrace bungalow Total floor area 61 square metres

Rules on letting this property

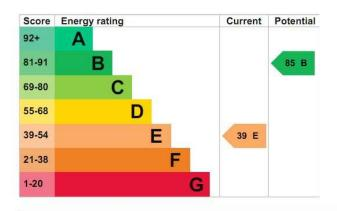
Properties can be let if they have an energy rating from A to E.

You can read guidance for landlords on the regulations and exemptions (https://www.gov.uk/guidance/domestic-private-rented-property-minimum-energy-efficiency-standard-landlord-guidance).

Energy rating and score

This property's energy rating is E. It has the potential to be B.

See how to improve this property's energy efficiency.



The graph shows this property's current and potential energy rating.

Properties get a rating from A (best) to G (worst) and a score. The better the rating and score, the lower your energy bills are likely to be.

For properties in England and Wales:

the average energy rating is D the average energy score is 60